

Session 2 How to Apply & Timeline

# What is a CV?



CV stands for curriculum vitae

# What is a CV?



# **CV** stands for curriculum vitae

It is a comprehensive statement of your educational background, research, teaching experience, and broader impacts

# What is a CV?




# **CV** stands for curriculum vitae

It is a comprehensive statement of your educational background, research, teaching experience, and broader impacts

It is a standard way to present credentials in academia, it is a quick and straightforward way for someone to learn about you.

# What is a CV?



# **CV** stands for curriculum vitae

It is a comprehensive statement of your educational background, research, teaching experience, and broader impacts

It is a standard way to present credentials in academia, it is a quick and straightforward way for someone to learn about you.

## Formatting:

- Clean and simple
- Use CAPS, **bold**, *italics*, <u>underline</u> for emphasis
- Organize with categories
- Use succinct phrases and action words
  - Managed, researched, conducted

# How to write a CV

#### **Example sections**

Education ← Necessary section that always goes first

**Research** experience

**Publications and Presentations** 

Awards, Honors, and Grants

**Teaching experience** 

Skills and certifications

Outreach

Related work experience

**Resources page provides details and examples!** 

Order sections by their importance to the position you're applying to

Include only relevant experiences for the position you're applying to

Typically only list activities after high school

Section titles and content are flexible

Design categories that highlight your strengths and let you list more The following slides show example categories that you would include in your CV, along with the content they would show.

We number these categories with a suggested order

We gratefully acknowledge Cornell's Diversity Preview Weekend for sharing their resources with us for the making of this presentation. You can find more information about their program at www.cornelldpw.org

### Session 2 Supplement How to Apply & Timeline

a strength with the same strength of the

# Heading

Name Email address *Optional:* 

- Website
- Mailing address
- Phone number

1

#### Education

Necessary:

- Name of institution
- Degree
- Majors and minors

If applicable:

- Honors (summa/magna/cum laude; dean's list)
- Thesis title and advisors

Optional:

- GPA

#### **Research experience**

- Describe the research goals of your project(s)
- Be specific about the skills you have gained
- Include the names of your advisors and labs/classes you belonged to

#### For each position, include:

- Title
- Organization/institution name
- City and state
- Dates position was held
- Short description

#### **Publications and Presentations**

- Peer reviewed publications (can list *In Prep* or *Under Review* but be transparent)
- Presentations at symposiums and conferences (both within and outside of your university)
- Senior/honors thesis projects
- Include all coauthor names, bold your name

4

## Session 2 Supplement How to Apply & Timeline

CONTRACTOR OF A

## Awards, Honors, and Grants

- Scholastic honors, teaching, or research awards
- Include award name and granting agency
- May include amount of money received from grants

#### Teaching experience

- Undergraduate TA-ships
- Tutoring (science, writing)

### 7

6

5

### **Skills and Certifications**

- Software and coding skills
- Lab work and safety skills
- Field skills
- Language proficiency
- Relevant coursework (might be a seperate section)

- 8 Outreach and related work experience
  - Emphasize leadership and management roles

# Any other sections with information you want to showcase